



FAST FACTS

Year Founded:

1971

Average Student Age:

35

Alumni:

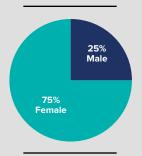
37,000



Diversity:

58% Minority





School of Undergraduate Studies
School of Education
School of Management
School of Psychology and Counseling

Mission

Cambridge College is dedicated to providing academically excellent, time-efficient and cost-effective higher education for a diverse population of adult learners for whom those opportunities may have been limited or denied.

Institution Type: 4-year, private non-profit

Degrees Awarded: BA, BS, MEd, MBA, MM, CAGS, EdD

Degrees/Certificates Awarded: 762

Degree Seeking Students: 2,989

Undergraduate: 980 (33%) **Graduate:** 2,009 (67%)

Financial Aid Recipients:

65% Undergraduate, 61% Graduate

First Generation College Students

Undergraduate: 63% Graduate: 47%

Average Transfer Credits:

Undergraduate: 49 Graduate: 7

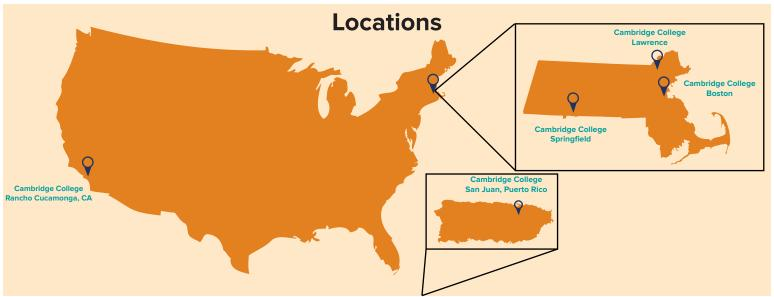
Student/Teacher Ratio: 10 to 1

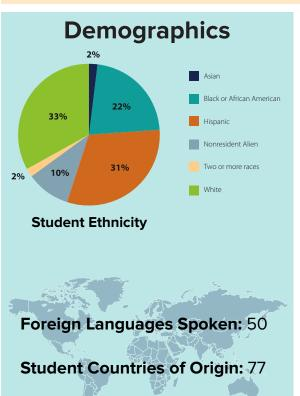
cambridgecollege.edu

The above data reflects the academic year ending August 31, 2018.



Fast Facts





Honors and Recognition



#16 on the Boston Business Journal's list of "Largest MBA Programs in Massachusetts."



Identified as a **Top 50 Best Colleges for Latinos** in the country by *Latino Leaders Magazine*.



Ranked as a top 5 business schools awarding the highest number of degrees to African Americans.



Ranked **11 out of 93** on a spectrum of progress on gender parity,





Accreditation and Authorizations















California

Puerto Rico